

LIMONEIRA

March 2019

Cautionary Statement

Forward-Looking Statements

This press release contains forward-looking statements, including guidance for fiscal year 2018 and 2019, within the meaning of Section 27A of the Securities Act of 1933, as amended, and Section 21E of the Securities Exchange Act of 1934, as amended. These forward-looking statements are based on Limoneira's current expectations about future events and can be identified by terms such as "expect," "may," "anticipate," "intend," "should be," "will be," "is likely to," "strive to," and similar expressions referring to future periods. Limoneira believes the expectations reflected in the forward-looking statements are reasonable but cannot guarantee future results, level of activity, performance or achievements. Actual

results may differ materially from those expressed or implied in the forward-looking statements. Therefore, Limoneira cautions you against relying on any of these forward-looking statements. Therefore, Limoneira cautions you against relying on any of these forward-looking statements. Factors which may cause future outcomes to differ materially from those foreseen in forward-looking statements include, but are not limited to: changes in laws, regulations, rules, quotas, tariffs and import laws; weather conditions that affect production, transportation, storage, import and export of fresh product; increased pressure from crop disease, insects and other pests; disruption of water supplies or changes in water allocations; pricing and supply of raw materials and products; market responses to industry volume pressures; pricing and supply of energy; changes in interest and currency exchange rates; availability of financing for land development activities; political changes and economic crises; international conflict; acts of terrorism; labor disruptions, strikes or work stoppages; loss of important intellectual property rights; inability to pay debt obligations; inability to engage in certain transactions due to restrictive covenants in debt instruments; government restrictions on land use; and market and pricing risks due to concentrated ownership of stock. Other risks and uncertainties include those that are described in Limoneira's SEC filings which are available on the SEC's website at http://www.sec.gov. Limoneira undertakes no obligation to subsequently update or revise the forward-looking statements and entry of statements are or revise the forward-looking statements are available on the sec.

Non-GAAP Financial Measures

Due to significant depreciable assets associated with the nature of the Company's operations and interest costs associated with its capital structure, management believes that earnings before interest, income taxes, depreciation and amortization ("EBITDA") and adjusted EBITDA, which excludes impairments on real estate development assets when applicable, is an important measure to evaluate the Company's results of operations between periods on a more comparable basis. Such measurements are not prepared in accordance with U.S. generally accepted accounting principles ("GAAP") and should not be construed as an alternative to reported results determined in accordance with GAAP. The non-GAAP information provided is unique to the Company and may not be consistent with methodologies used by other companies. With respect to our expectations under "Fiscal Year 2019 Outlook" above, the Company has not provided a reconciliation of forward-looking non-GAAP measures, primarily due to variability and difficulty in making accurate forecasts and projections, as not all of the information necessary for a quantitative reconciliation is available to the Company without unreasonable efforts. EBITDA and adjusted EBITDA is summarized and reconciled to net (loss) income attributable to Limoneira Company, which management considers to be the most directly comparable financial measure calculated and presented in accordance with GAAP as follows (in thousands):

Experienced Senior Management Team

Limoneira's Senior Management Team has an Average of 26 Years of Industry Expertise



Harold Edwards President / CEO

- 29 years industry experience
- Joined Limoneira in 2003
- Edwards is a member of one of the farming families associated with the Company over its long history
- Previous experience includes:





Mark Palamountain Chief Financial Officer

- 21 years finance experience
- Joined Limoneira in 2012
- Promoted to CFO in January 2018
- Previous experience includes:

Broadpoint.Capital HAMBRECHT & QUIST Thomas Weisel Partners

JPMorganChase 🕻



Alex Teague Senior Vice President / COO

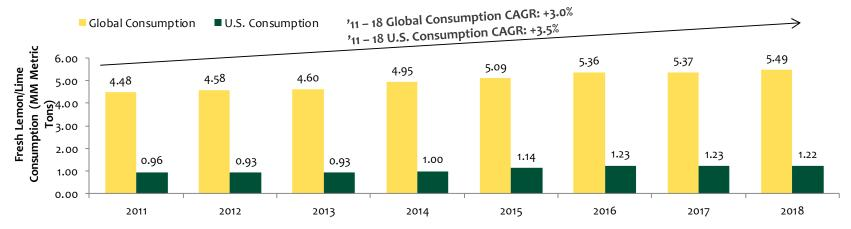
 32 years industry experience
 Joined Limoneira in 2004
 Great-grandson of C.C. Teague, Limoneira's first General Manager
 Previous experience includes:
 Previous experience includes:
 Mayflower/TCLA Royal Citrus SA Salinas Land Company California Orchard Company Citrus View Blue Anchor, Inc.

Global Demand for Fresh Citrus Continues to Grow

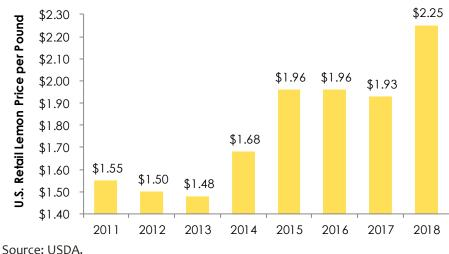


Attractive & Growing Global Market for Fresh Citrus

Fresh Lemon/Lime Consumption on the Rise



Growing Demand Supports Higher Prices



Drivers of Increased Consumption

- Increased consumer focus on health and wellness
- Changing consumer preferences for whole fresh food
- Increasing disposable income globally
- Food away from home 70% of lemon consumption is generated through the foodservice industry









Cleaning



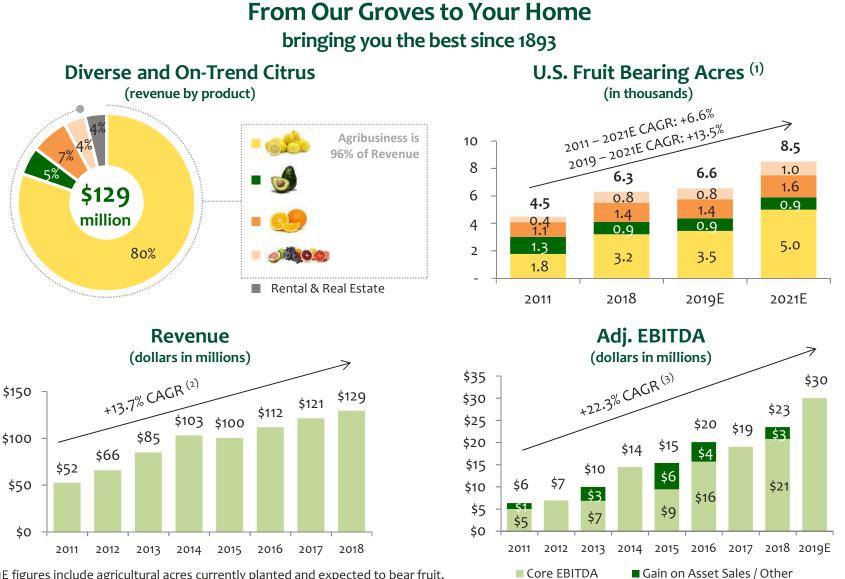
Health Beauty

Lifestyles

Recipes

LIMONEIRA® 4

Limoneira – A Diversified Citrus Company



(1): 2021E figures include agricultural acres currently planted and expected to bear fruit.

(2): Compound annual growth rate from FY2011 to FY2018

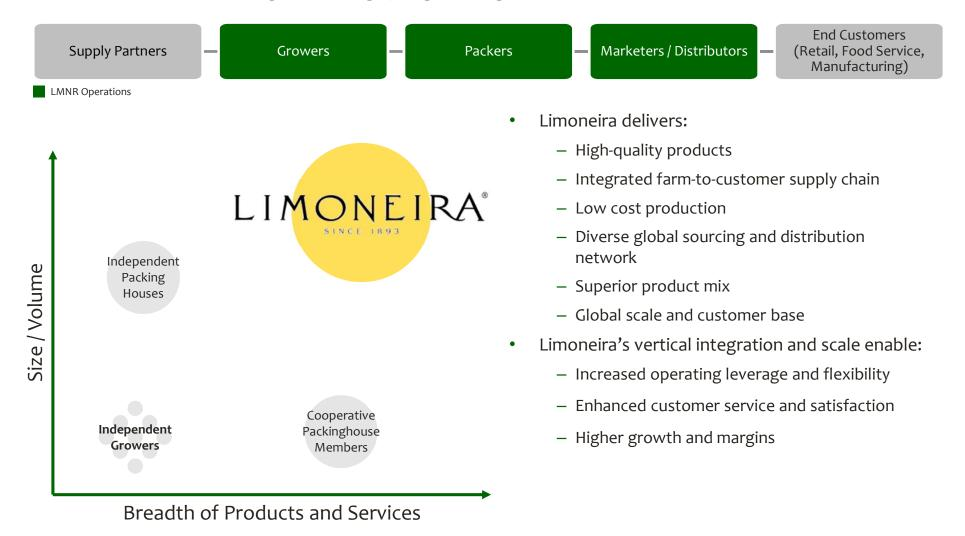
(3): Compound annual growth rate from FY2011 to FY2019E

LIMONEIRA® 5

Vertically Integrated Player Within a Highly Fragmented Space

Integrated. Scaled. Global.

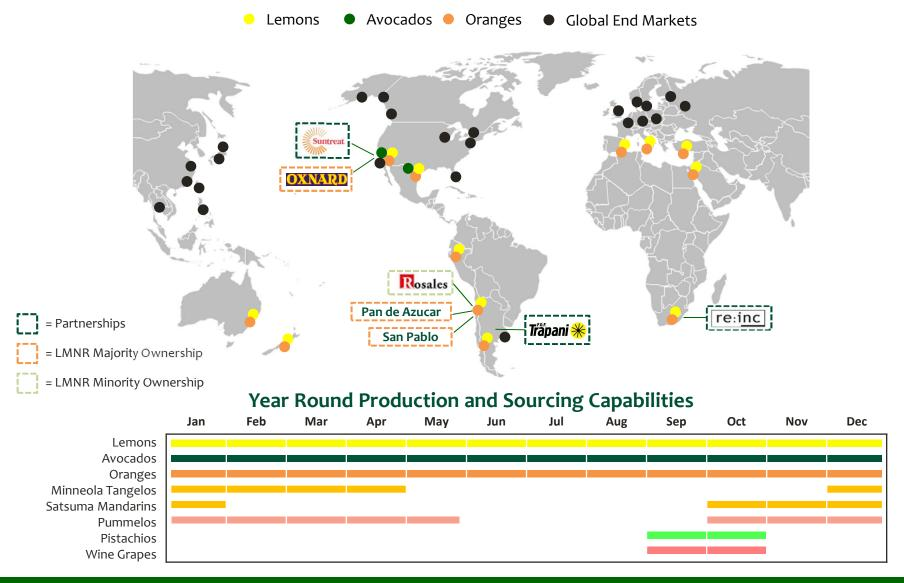
sitting between highly fragmented growers and diverse end markets



One World of Citrus[™] – Global Reach With Year Round Supply

Limoneira's U.S. Lemon Supply:

73% Domestic Sales / 23% Domestic Exporter Sales / 4% Direct International Sales



LIMONEIRA[®]

Diversified U.S. Lemon Production Platform



Locations Across Key Growing Regions provides low cost access to grower base and key customers

2018 LMNR Lemon Revenue by Product

LMNR Growing Regions



District 2

District 3

- In 2017, 80% of U.S. lemons industry-wide were utilized in the fresh market, up from 58% of lemons in 2009
- The fresh market is significantly more profitable than the processed market

LIMONEIRA[®] 8

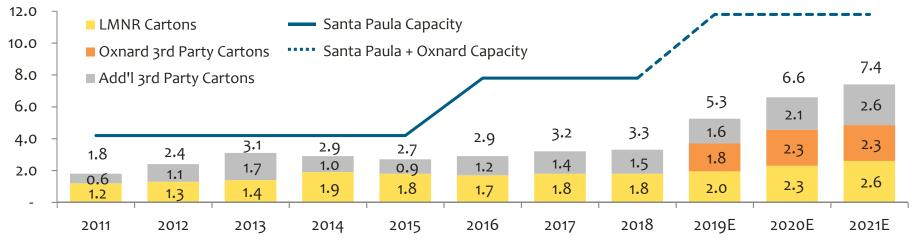
Yuma

Source: USDA.

Lemon Packing Facility is Reaching an Inflection Point

Highly Automated Packing Platform is a Source of Continued Growth \$29 million lemon packing facility enhancement in 2016

Millions of U.S. Lemon Cartons Packed & Sold ⁽¹⁾



- Oxnard acquisition expected to add 1.5 2.0 million incremental cartons in 2019
- ~200,000 additional Limoneira-owned cartons expected in 2019 as currently non-bearing LMNR acreage comes online
- Also expect to add ~100,000 additional 3rd Party cartons as Limoneira continues recruiting new outside growers
- Given the Company's new packinghouse and the addition of the Oxnard packinghouse, Limoneira has ample capacity to accommodate expected growth

Lemon Packing Margin Profiles

	LMNR	Oxnard	3 rd Party
Sale Price	\$26.00	\$26.00	\$26.00
Cost per Carton	\$15.00	NM	NM
Margin	\$11.00	\$2.25	\$2.25
2019E Cartons (mm)	2.0	1.8	1.5

(1): 2019E – 2021E projections assume Limoneira contributes 800k additional cartons from currently non-bearing LMNR acreage coming online. Projections also assume Limoneira adds 500k additional 3rd Party cartons in 2020 and 2021.

Well Positioned for Industry Consolidation – Strong Acquisition Pipeline

Increasing Opportunity to Consolidate a Fragmented Space

- Limoneira has successfully completed and integrated 9 acquisitions over the past 6 years
 - Meaningful acquisitions of San Pablo and Oxnard in 2018
 - Strategic joint venture and land acquisition in Argentina with FGF Trapani in 2019
- Over 25+ qualified targets in the pipeline representing over \$250 million of enterprise value
- The goal is to continue to increase the Company's global lemon market share
- Limoneira anticipates continued sector consolidation in the next 3-5 years and beyond
 - 87% of U.S. farms are owned by families with fewer members of subsequent generations choosing to be farmers
 - 65% of all U.S. farmers are over age 54
 - With a public currency and strong balance sheet, we expect to actively participate

Source: USDA.

M&A Partnership Considerations		2018 A	Acquisitions	2019 Acquisition			
		San Pablo	Oxnard Lemon	FGF Trapani			
Asset Types	 Production Acreage Packing Facilities Distribution Networks Third-Party Grower Networks 	4	√ √ √	\checkmark			
Asset Quality	 Producing Acreage Adequate Water Source Warm Micro-Climate Well-Draining Soils 	√ √ √		\checkmark			
Geographies	 California Arizona Chile Argentina South Africa Mexico Spain 	~	✓	*			
Fruit Types	 Focus on lemon producing properties Land not suitable for lemons is typically planted with oranges, avocados and other citrus Wine grapes 	4		4			

Overview of Oxnard Lemon Acquisition and Joint Venture and Land Acquisition in Argentina

Overview of Oxnard Lemon Acquisition

	Oxnard Lemon – Closed July 2018
Overview	 Oxnard Lemon Associates, Ltd. ("Oxnard") is one of the leading full-line lemon packing companies in the U.S., specializing in organic and specialty citrus packing from the local California community of growers In July 2018, Limoneira acquired the assets of Oxnard Lemon, including a packinghouse and related equipment on 13 acres near Limoneira's headquarters in Santa Paula, CA Packing capacity of 4,000,000 cartons per year Strategically located less than a mile from the Port of Hueneme
Terms	 All-in purchase price of \$25.0 million \$24.7 million paid on July 27, 2018 \$0.3 million to be paid upon final closing on October 31, 2018; allows Oxnard to satisfy pre-existing sourcing obligations Limoneira has a sale-leaseback agreement with Oxnard for the interim period for use of assets
Valuation and Financing	 Expected to be \$0.08 - \$0.10 per share accretive in FY2019⁽¹⁾ Expected to add 1.5 - 2.0 million cartons of third-party grower fruit in FY2019 Financed through equity offering proceeds
Rationale	 Expands packing capabilities to include organic citrus Creates additional packing capacity, mitigating future capital needs to accommodate expected growth Expected to add 1.5 - 2.0 million third-party cartons in FY2019 - more than doubles Limoneira's third-party packing volumes Adjacency to Limoneira's headquarters creates additional packing efficiencies with two focused locations
Key Updates	 Final closing on October 31, 2018 Initial third-party grower retention of ~80% - expected to add additional growers as time goes on Integration costs have been in-line with expectations, and Limoneira was able to retain key personnel

(1): Assumes 18.4 million shares outstanding.

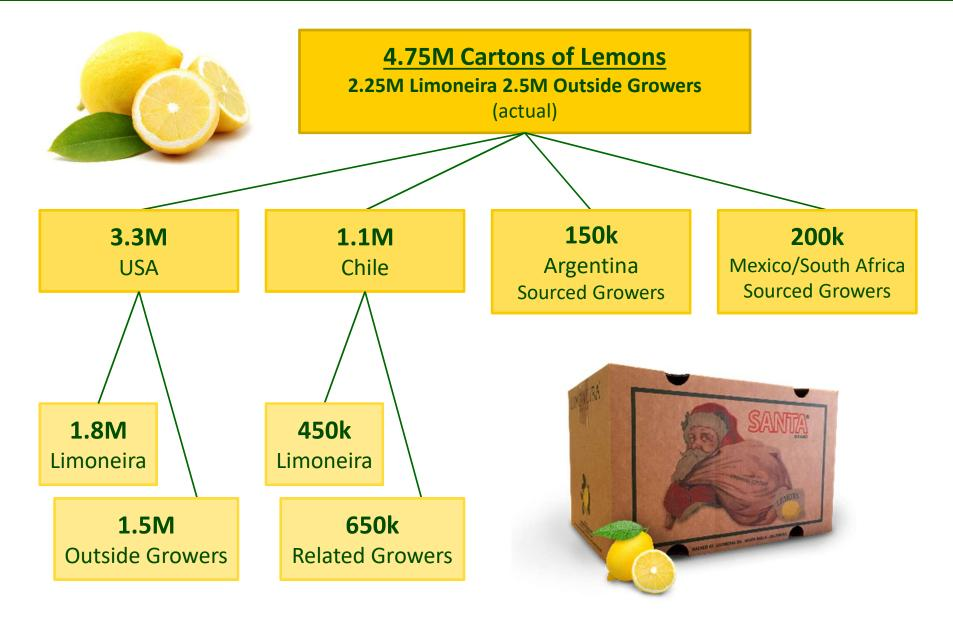
Oxnard Lemon – Packing Facility



Overview of Joint Venture and Land Acquisition in Argentina

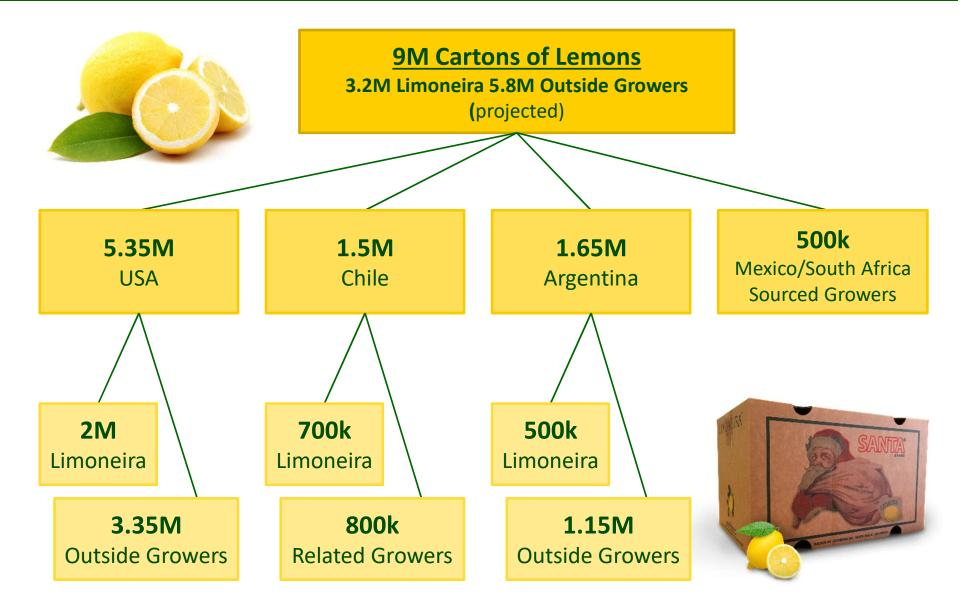
	Joint Venture and Land Acquisition in Argentina – Expected to Close March 2019
Overview	 Limoneira entered into an agreement with FGF Trapani ("FGF"), a multi-generational, family owned citrus operation in Argentina. FGF owns over 3,200 acres of lemons and oranges in the Provinces of Salta, Jujuy and Tucuman as well as owning and operating a juice processing facility in the Province of Tucuman. As part of the agreement, Limoneira will create a subsidiary in Argentina under the name Limoneira Argentina S.A.U. ("Limoneira Argentina"). Limoneira Argentina and FGF's agreement will operate under the name Trapani Fresh.
Terms	 Limoneira will acquire 25% of the parcels of Finca Santa Clara, approximately 1,200 acres of planted lemons, upfront with an additional 25% to be acquired over a three-year period. Limoneira Argentina will act as the managing partner and responsible for all fresh fruit sales, holding a 51% interest and FGF holding a 49% interest.
Valuation	Expected to be accretive in FY2019
Rationale	 Expands Limoneira's lemon holdings by 1,200 acres Enhances Limoneira's "One World of Citrus" initiative
Key Updates	• The agreement is expected to close at the end of March 2019

One World of Citrus[™] – Lemon Carton Actuals FY18



LIMONEIRA® 15

One World of Citrus[™] – Lemon Carton Projections FY19



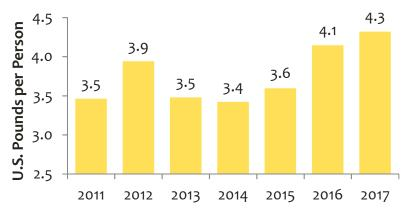
Limoneira Overview

Continued Growth in Core Segments: Lemons

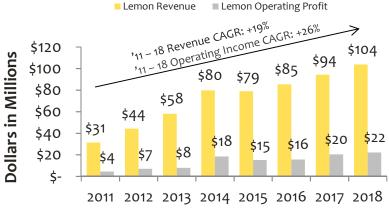


One of the Largest Growers, Packers, Marketers & Distributors of lemons in the U.S.

Fresh Lemon Consumption



Consistent Revenue Growth Limoneira Global Lemon Sales and Operating Profit



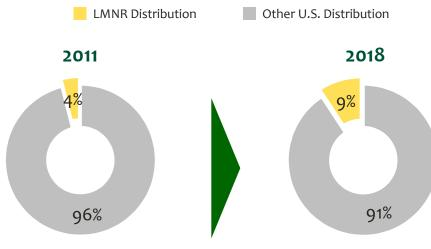
Lemon Segment Highlights								
% of 2018 Agri. Revenue	84%							
Fresh Market Size	35.6 million cartons							
% U.S. Market Share	7.2%							
Current Planted Acres	5,000							
Current Producing Acres	3,200							
Additional Producing Acres by 2021	 ~1,800 - estimated to produce ~1.2 million additional cartons annually (+>30%) 							
Varieties	Eureka, Lisbon, Seedless, Pink, Meyer							
Customers	 >200 U.S. and international foodservice, wholesale and retail customers No customer represents more than 5% of our lemon revenue 							
U.S. Lemon Sales	 73% domestic 23% domestic exporters 4% direct international 							
Grower Relationships	 150+ third-party grower relationships No third-party grower represents more than 10% of our sourced lemon volume 							

Source: USDA.

A Leader in the Highly Fragmented Lemon Industry



History. Tradition. Trust. delivering the finest citrus for over a century



Growing Market Share

- In 2018, LMNR marketed & distributed 9.2% of the U.S. lemon crop, compared to 3.9% in 2011 – up 136% (or 13% CAGR)
- Limoneira provides a critical link between highly fragmented lemon growers and diverse end markets
 - Individual citrus growers do not have leverage over any end market
- Focus on quality and operational excellence results in increased customer satisfaction and loyalty

Proprietary Brands



Source: USDA.







LIMONEIRA® 19

State of the Art Packing Facility – Investing for the Future



Highly Automated Packing Platform is a Source of Continued Growth \$29 million lemon packing facility enhancement in 2016

Previous Packing Facility



Current Packing Facility



2018 Results (vs. 2016)

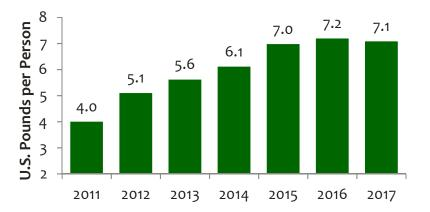
- Current packinghouse processes 3 times the amount of fruit in the same amount of time with 70% of the preexisting labor
 - The previous facility processed 720 cartons/hour
 - The new facility processes 2,300 cartons/hour
- Cost / Carton down 15%
- 14% more lemons packed
- 25% increase in 3rd Party packings
 - Oxnard acquisition expected to add 1.5 2.0 million incremental cartons in 2019
 - 3rd Party packing projected to grow by an additional 500,000 cartons per year through 2021
- Currently operating at ~45% capacity
 - Available growth for additional packing of 3rd Party fruit or additional Limoneira citrus

Continued Growth in Core Segments: Avocados

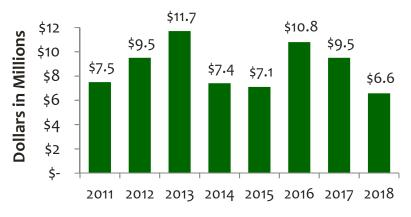


103% Consumption Growth in Avocados in the past 10 years

Avocado Consumption



Revenue



Avocado Highlights								
% of 2018 Agri. Revenue	5%							
% U.S. Market Share	2.2%, one of the largest growers							
Planted Acres	900							
Current Producing Acres	900							
Varieties	98% Hass							
Packinghouse/Customer(s)	Calavo Growers (100%)							
Other	 The California avocado crop typically experiences alternating years of high and low production due to plant physiology The California avocado crop experienced extreme heat in FY 2018, which is expected to cause minimal contribution in FY2019, but normal production capacity expected back in FY 2020 							

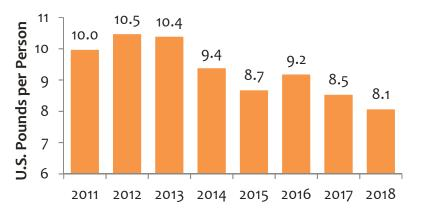
Source: USDA.

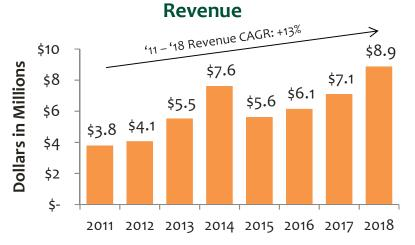
Continued Growth in Core Segments: Oranges



Oranges Provide Crop Diversity and Represent a Key Aspect of Limoneira's One World of Citrus Program

Orange Consumption





Orange Highlights									
% of 2018 Agri. Revenue	7%								
% U.S. Market Share	1.0%								
Planted Acres	1,600								
Current Producing Acres	1,400								
Additional Producing Acres by 2021	200								
Varieties	Valencia, Navel								
Packinghouse/Customer(s)	Suntreat (100%)								
Other	 California produces approximately 40% of U.S. oranges, with over 83% going to the more-profitable fresh market 								
	 95+% of Florida oranges go to juice and other less profitable by-product markets 								
	 Orange revenues increased primarily due to higher prices, partially offset by lower volumes 								

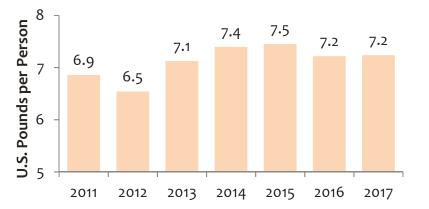
Source: USDA.

Continued Growth in Core Segments: Specialty Citrus



Global Consumers Expect Variety and New Flavors

Specialty Citrus Consumption



Revenue(1) '11 - '18 Revenue CAGR: +5% \$4.6 \$5.0 \$5.1 \$3.5 \$3.8 \$3.8 \$4.0 \$3.4 \$3.4 \$3.4

% of 2018 Agri. Revenue	4%
% U.S. Market Share	NA
Planted Acres	1,000
Current Producing Acres	800
Crops / Varieties	Grapefruit, Pummelo, Wine Grapes, Blood Oranges, Tangelos, Pistachios
Packinghouse/Customer(s)	Suntreat, CA wine producers
Other	 In FY 2017, we sold ~800 tons of wine grapes for \$1.2 million, up from ~200 tons for \$0.3 million in FY 2016

Specialty Citrus & Other Crops Highlights

Source: USDA.

\$6

\$5

\$4 \$3 \$2 \$1 \$-

Dollars in Millions

(1) See crops / varieties in table on the right for items that are included in specialty citrus.

2011 2012 2013 2014 2015 2016 2017 2018



Non-Core Accelerators Will Unlock Value

Further growth in the citrus division can be funded with incremental cash flows from these and other ongoing development projects

HARVEST at LIMONEIRA

- Limoneira entered a partnership with the Lewis Group of Companies to develop "Harvest at Limoneira", a residential and commercial real estate development project to monetize non-core agribusiness land
- In October 2018, Limoneira announced a partnership with Lennar and KB Home to be primary builders for first 180 homes in the initial 632 residential units
 - Closed on lot sales with KB Home for 55 residential units in February 2019 and closed lots sales with Lennar for 119 residential units in March 2019
 - Lot sales resulting in equity realization during second fiscal quarter 2019









Non-Core Accelerators Will Enhance Value and Provide Cash Flow

Additional Ancillary Cash Flows

Rental Operations

- Rental properties provide steady cash flow and support expansion in the citrus division
- 245 farm worker housing units
- Stable tenant base majority of tenants are Company employees
- Rental operations are an important mitigant to workforce attrition
- ~4% of 2018 revenue



(1): Santa Paula Basin Pumper's Association.

Water Rights

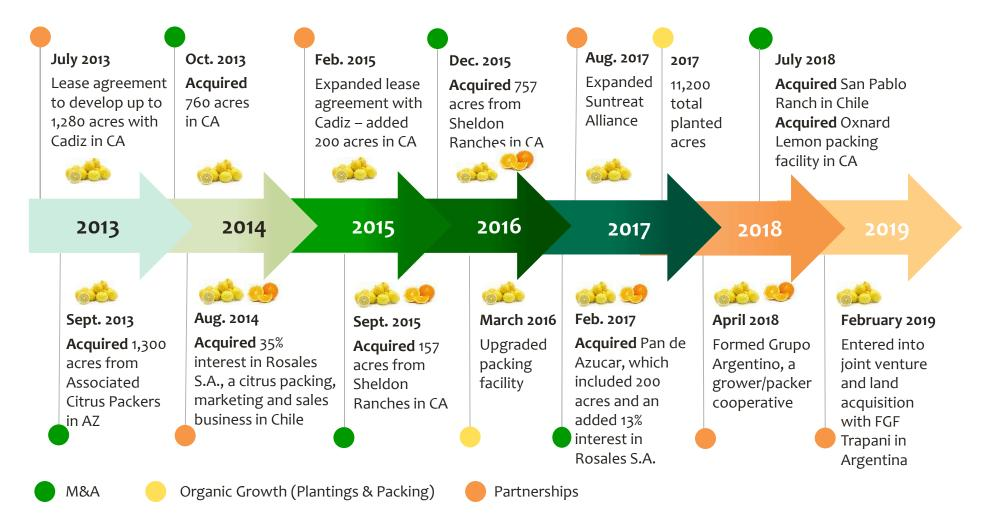
- ~28,000 acre feet of owned water rights, usage rights, and pumping rights to the water associated with Limoneira land
 - Recent water rights sales have priced at \$20,000 per acre foot⁽¹⁾
- Substantial investments made in water companies to support and exceed farming needs
- Established partnership for potential monetization of Colorado River water rights





Significant Investment to Grow Our Platform

Limoneira has made significant investments to ensure that customers receive a consistent supply of high quality citrus year-round, which many of our competitors are unable to supply



LIMONEIRA[®] 26

Avenues of Continued Growth and Margin Expansion



LIMONEIRA[®] 27

Financial Performance & Outlook



LIMONEIRA

Recent Business Highlights

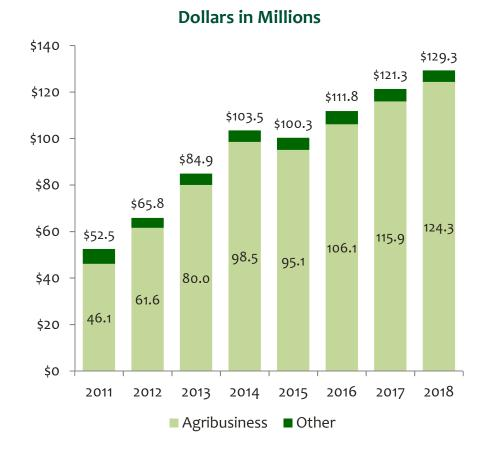
First Quarter 2019 Financial Results

- Revenue of \$42.0 million 33% increase compared to prior year period
 - Agribusiness revenue of \$40.8 million 35% increase compared to prior year period
 - Growth driven by higher volume growth in lemons, partially offset by pricing pressure with lemons and oranges
 - Drop in fresh lemon pricing in quarter due to demand slowdown from bad weather in U.S. and influx of imported fruit

Recent Business Highlights

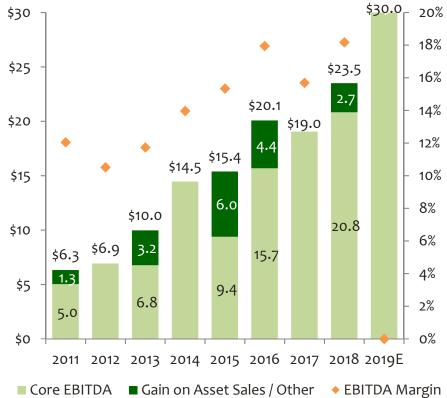
- In February expanded global presence with announcement of strategic joint venture and land acquisition in Argentina
 - Expands lemon holdings by 1,200 acres
 - Expected to be accretive for FY 2019
- Closed initial 55 lots with KB Home in February and closed an additional 119 residential units with Lennar in March; total 174 lots out of initial 632 residential units of the Company's Harvest at Limoneira project
 - Anticipate approximately \$2M in net equity earnings from Harvest at Limoneira during 2Q FY 2019

Strong Financial Performance



Revenue

Adj. EBITDA ⁽¹⁾ Dollars in Millions

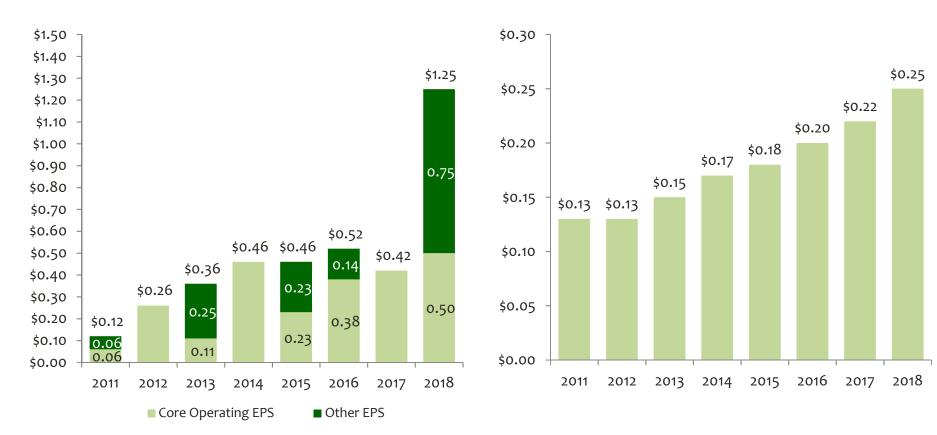


(1): FY 2016 and FY 2018 Adj. EBITDA includes one-time gain from Calavo stock sale. Note: 2019E represents the mid-point of the Company's FY 2019 guidance.

LIMONEIRA[®] 30

Revenue Growth & Operational Efficiencies Driving EPS & DPS Growth

Earnings Per Share ⁽¹⁾



(1): Core Operating EPS excludes gain on asset sales included in other income and a one-time deferred tax benefit of \$0.63 per share in 1Q18.

Dividends Per Share

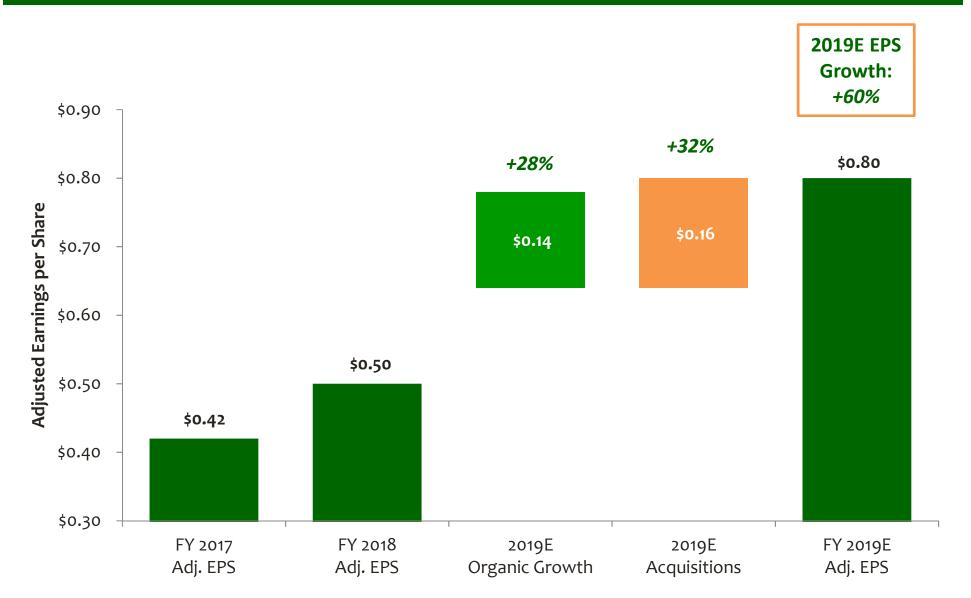
Fiscal Year 2019 Outlook

Fiscal Year 2019 Guidance*

- The Company expects to sell:
 - Lemons: Between 8.4 million and 9.0 million cartons of fresh lemons globally including international affiliates
 - This includes 5.2 million to 5.5 million cartons, compared to previous guidance of 5.0 to 5.3 million cartons of fresh domestic lemons. At an average price of approximately \$26.00 per carton compared to previous expected price of \$27 per carton
 - Avocados: Between 1.7 million and 2.0 million pounds of avocados at approximately \$1.20 per pound
 - Due to excessive heat in the summer of 2018, the Company expects strong production in Fiscal Year 2020
- **Operating Income** for Fiscal Year 2019 is expected to be approximately \$20.0 million to \$23.0 million, compared to Operating Income of \$9.5 million for Fiscal Year 2018
- Adjusted EBITDA for Fiscal Year 2019 is expected to be approximately \$28.0 million to \$32.0 million, compared to Adjusted EBITDA of \$23.5 million for Fiscal Year 2018
 - Midpoint of guidance implies 28% growth versus prior year
- Adjusted Earnings per Diluted Share for Fiscal Year 2019 is expected to be in the range of \$0.75 to \$0.85, compared to Adjusted EPS of \$0.50 for Fiscal Year 2018
 - Midpoint of guidance implies 60% growth versus prior year
 - Does not include any potential equity earnings benefit from the Harvest at Limoneira project

* Guidance provided on First Quarter Fiscal Year 2019 earnings call on March 12, 2019. Note: 2019E EPS guidance assumes weighted average share count of 18.4 million in FY 2019.

Strong Expected Earnings Growth



Note: 2019E represents the mid-point of the Company's FY 2019 guidance. Assumes 18.4 million shares outstanding in FY 2019.

June 2018 Equity Offering

Offering Type	Common Stock Follow-On
Offering Price	• \$22 per share
Net Proceeds	• \$64.5 Million
Use of Proceeds	 To fund the acquisition of Frutícola San Pablo S.A. (the "San Pablo acquisition") To fund capital expenditures associated with the San Pablo acquisition To fund acquisition of Oxnard Lemon Company of California To fund potential future acquisitions and for general corporate purposes
Lockup Period	• 90 days
Underwriters	 Stephens Inc. Stifel Roth Capital Lake Street Capital

Appendix

Stephens

LIMONEIRA

Adjusted EBITDA Reconciliation

(Dollars in Thousands)

	Fiscal Year Ended October 31,													
	2011		2012		2013		2014		2015		2016		2017	2018
Net Income	\$ 1,598	\$	3,150	\$	4,906	\$	6,991	\$	7,082	\$	8,058	\$	6,595	\$ 20,234
Interest Expense	619		(335)		(672)		(60)		148		1,409		1,778	1,122
Income Taxes	707		1,978		3,235		3,573		3,974		5,267		4,077	(6,746)
Depreciation & Amortization	2,207		2,131		2,403		3,516		4,184		5,339		6,467	7,290
EBITDA	\$ 5,131	\$	6,924	\$	9,872	\$	14,020	\$	15,388	\$	20,073	\$	18,917	\$ 21,900
Impairment of Real Estate Assets	1,196		-		95		435		-		-		120	1,558
Adjusted EBITDA	\$ 6,327	\$	6,924	\$	9,967	\$	14,455	\$	15,388	\$	20,073	\$	19,037	\$ 23,458

Non-GAAP Financial Measures: Due to significant depreciable assets associated with the nature of our operations and interest costs associated with our capital structure, management believes that earnings before interest, income taxes, depreciation and amortization ("EBITDA") and adjusted EBITDA, which excludes impairments on real estate development assets when applicable, is an important measure to evaluate our Company's results of operations between periods on a more comparable basis. Such measures are widely used by analysts, investors and lenders as well as by management in assessing our Company's financial performance and business trends relating to our results of operations and financial condition. These measurements are not prepared in accordance with U.S. generally accepted accounting principles ("GAAP") and should not be construed as an alternative to reported results determined in accordance with GAAP. The non-GAAP information provided is unique to our Company and may not be consistent with methodologies used by other companies.